

F0 Series

Flange Techniseal Troffer

Flange Mount









APPLICATIONS:

- ETL/cETL Listed Wet Location
- Cleanroom (Classes 100-100,000; ISO Classes 5-9)
- NSF Certified Food Processing (Splash Zone, Food Zone)
- Industrial & Commercial
- Transit

FEATURES:

- Available with IP 65 rating, add -IP65 suffix (requires stainless steel lens frame & trim frame)
- Available in Stainless Steel construction
- Premium Driver with Dimming standard
- Type IC
- Every luminaire tested to assure customer satisfaction
- 5-Year limited warranty

SPECIFICATIONS

HOUSING:

Constructed of nominal 20GA (0.036) zinc coated steel for unmatched corrosion protection. Two welded, tapered, threaded flanges on the top provide a sealed wireway access. All seams are sealed with a long life acrylic sealant.

FINISH:

Painted surfaces are two mil white polyester enamel, special colors available.

LENS:

0.125 StarFrost Acrylic with 50% DR content for durability, smooth side out. See Ordering Information for other high quality lens options.

LENS FRAME:

Exclusively designed, heavy duty, extruded, anodized aluminum with stainless steel captive screws used to hold the lens frame tight to the housing. The frame is hinged for support while servicing.

Food Zone: Lens frame and trim frame of stainless steel (S6 option std).

REFLECTOR:

Fabricated of aluminum, painted with a minimum reflectance of 88%.

GASKETING:

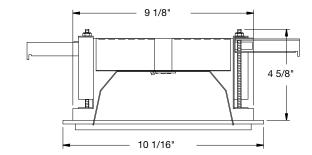
An extruded, ribbed vinyl gasket seals the lens into the frame; with our exclusive, mechanically held, extruded, silicone gasket used to seal the frame to the housing. **Food Zone:** Silicone sealant is used to seal the lens into the frame, with extruded EPDM sealing the frame to the housing.

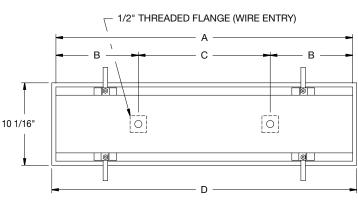
ELECTRICAL:

High efficiency LED/Driver combination delivers 160 Lumens/Watt raw array efficacy with 80+ CRI. 4000K color temperature is standard with options for 2700K, 3000K, 3500K, and 5000K. 0-10V dimming comes standard with other control options available. THD <10%@120V, <15%@277V, PF> 0.95.

MOUNTING:

Recessed flange mounting only. Not suitable for T-Bar grid ceilings or surface mounting.



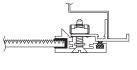


LENGTH (ft) WEIGHT (lbs) DIMENSIONS IN INCHES D 2 13 23 31/32 5 3/8 13 1/4 25 4 20 47 15/16 5 38 49 1/16 8 38 95 15/16 5 86 97

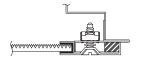
CEILING CUT-OUT DIMENSIONS:

2FT: 9 3/8" x 24 1/4" 4FT: 9 3/8" x 48 1/4"

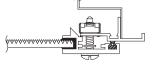
LENS FRAME DETAILS



ALUMINUM LENS FRAME DETAIL



STAINLESS STEEL LENS FRAME DETAIL



SPLASH ZONE LENS FRAME DETAIL



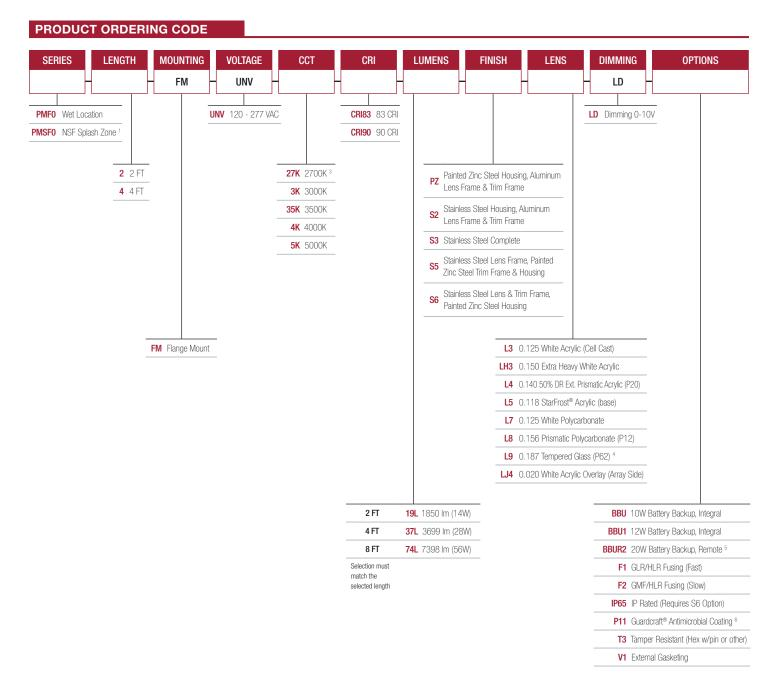
FOOD ZONE LENS FRAME DETAIL

JL-TD-040324



Date:	Approved:
Туре:	
Fixture:	
Project:	

F0 Series — Wet & NSF Splash Zone Locations



Footnotes:

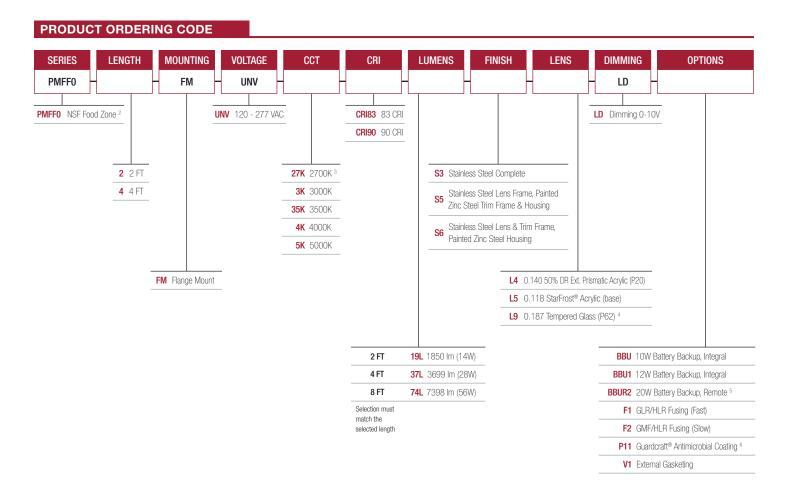
- NSF Splash Zone luminaires (PMS prefix) may become soiled, but are outside the danger of recontamination
- 3 Only 90 CRI
- 4 Only Available with Stainless Steel Lens Frame
- ⁵ The 20W Battery Backup Remote powers a minimum of 3 luminaires and must be mounted on the outside of the luminaire or in a remote dry/damp location.
- ⁶ Only Available with White Painted Zinc Steel Finish

JL-TD-040324



Date:	Approved:
Туре:	
Fixture:	
Project:	

F0 Series — NSF Food Zone Location



Footnotes:

- ² NSF Food Zone luminaires (PMF prefix) come in DIRECT CONTACT with food
- 3 Only 90 CRI
- ⁴ Only Available with Stainless Steel Lens Frame
- ⁵ The 20W Battery Backup Remote powers a minimum of 3 luminaires and must be mounted on the outside of the luminaire or in a remote dry/damp location.
- ⁶ Only Available with White Painted Zinc Steel Finish



LUMEN OUTPUT: All listed lumen values are nominal. Lens transmission and fixture efficiency affect overall lumens.

INDIVIDUAL UNITS STANDARD

NOT ALL COMBINATIONS POSSIBLE

JL-TD-040324